

DIN Rail Mount 17.5 mm MUS/MUSF 260 AC/DC Part number 84872142



- Control relays monitoring their own power supply
- MUS : Over/undervoltage control
- Selectable latching (memory) function MUSF : Over/undervoltage control
- Adjustable time delays
- Control in 50 Hz, 60 Hz or DC
- True RMS measurement
- LED status indication

Part numbers

Туре	Functions	Controlled ranges
84872142 MUS/MUSF 260 AC/DC	Under/Overvoltage control	65 →260 V AC/DC

Specifications

Supply	
Supply	
Polarity with DC voltage	
Galvanic isolation of power supply/measurement	No 10 ms
Immunity from micro power cuts	10 ms
Inputs and measuring circuit	
Frequency of measured signal	0 Hz, 50 60 Hz
Max. measuring cycle time	250 ms/True RMS measurement
Display precision	±10 % of full scale
Repetition accuracy with constant parameters	± 0,5 %
Measuring error with voltage drift	< 1 % across the whole range
Measuring error with temperature drift	± 0,05 % / °C
Timing	
Delay on thresold crossing Tt	0,1 →10 sec (0, +10 %)
Repetition accuracy with constant parameters	± 0,5 %
Reset time	1,5 s
Delay on pick-up	500 ms in AC / 1 s in DC
Output	
Type of output	1 single pole changeover relay
Type of contacts	No cadmium
Maximum breaking voltage	250 V AC/DC
Max. breaking current	5 A AC/DC
Min. breaking current	10 mA / 5 V DC
Electrical life (number of operations)	1 x 10 ⁵
Breaking capacity (resistive)	1250 VA AC
Maximum rate	360 operations/hour at full load
Operating categories acc. to IEC/EN 60947-5-1	AC 12, AC 13, AC 14, AC 15, DC 12, DC 13, DC 14
Mechanical life (operations)	30 x 10 ⁶
Insulation	
Nominal insulation voltage IEC/EN 60664-1	250 V
Insulation coordination (IEC/EN 60664-1)	Overvoltage category III : degree of pollution 3
Rated impulse withstand voltage (IEC/EN 60664-1)	4 KV (1.2 / 50 μs)
Dielectric strength (IEC/EN 60664-1)	2 KV AC 50 Hz 1 min
Insulation resistance (IEC/EN 60664-1)	> 500 MQ / 500 V DC
General characteristics	Green LED
Display power supply Display relay	Yellow LED
Casing	17.5 mm
Mounting	On 35 mm symmetrical DIN rail, IEC/EN 60715
Mounting position	All positions
Material : enclosure plastic type VO to UL94 standard	Incandescent wire test according to IEC 60695-2-11 & NF EN 60695-2-11
Protection (IEC/EN 60529)	Terminal block : IP 20
	Casing IP 30
Connecting capacity IEC/EN 60947-1	Rigid : $1 \times 4^2 - 2 \times 2.5^2 \text{ mm}^2$
	1 x 11 AWG - 2 x 14 AWG

02/11/2015

	Flexible with ferrules : $1 \times 2.5^2 - 2 \times 1.5^2 \text{ mm}^2$
	1 x 14 AWG - 2 x 16 AWG
Max. tightening torques IEC/EN 60947-1	0,6 →1 Nm / 5,3 →8,8 Lbf.In
Operating temperature IEC/EN 60068-2	-20 →+50 °C
Storage temperature IEC/EN 60068-2	-40 →70 °C
Humidity IEC/EN 60068-2-30	2 x 24 hr cycle 95 % RH max. without condensation 55 °C
Vibrations according to IEC/EN60068-2-6	10 →150 Hz, A = 0.035 mm
Shocks IEC/EN 60068-2-6	5g
Standards	
Product standard	IEC/EN 6025561
Electromagnetic compatibility (EMC)	IEC/EN 61000-6-1, IEC/EN 61000-6-2, IEC/EN 61000-6-3, IEC/EN 61000-6-4
Certifications	UL, CSA, GL

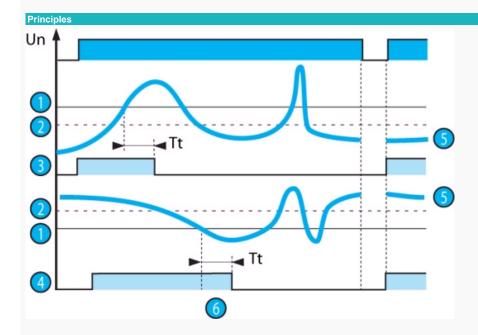
CE (LVD) 73/23/EEC - EMC 89/336/EEC

RoHS, WEEE

Supply		
Supply voltage Un	110 →240 V AC/DC	
Operating range	50 →270 V AC/DC	
AC supply voltage frequency	50 / 60 Hz ± 10 %	
Power consumption at Un	3 VA in AC/1 W in DC	
Inputs and measuring circuit		
Threshold adjustment	$65 \rightarrow 260 \text{ V AC/DC}$	
Hysteresis	$5 \rightarrow 20 \%$ of threshold (MUS) 3 % (fixed) of threshold (MUSF)	
General characteristics		
Weight	80 g	

Accessories

Description	Code
Removable sealable cover for 17.5 mm casing	84800000



The under or overvoltage threshold value is set by a graduated potentiometer by reading the Un scale to be monitored directly. The hysteresis is set by a graduated potentiometer from 5 to 20 % of the preset threshold. The hysteresis value cannot be higher than the extremes of the measurement range.

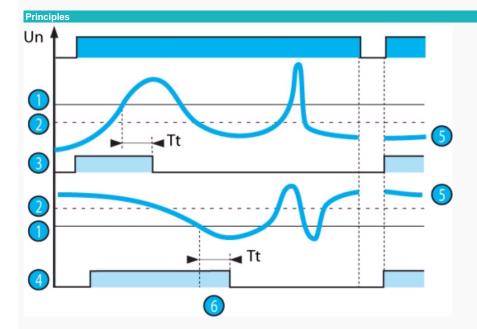
In overvoltage mode, if the controlled voltage exceeds the preset threshold for longer than the time set on the front face (0.1 to 10 s), the output relay opens and LED R is extinguished. During the time delay, this LED flashes.

Once the voltage falls below the threshold value minus the hysteresis, the relay closes instantaneously.

In undervoltage mode, if the controlled voltage falls below the preset threshold for longer than the time set on the front face (0.1 to 10 s), the output relay opens and LED R is extinguished. During the time delay, this LED flashes.

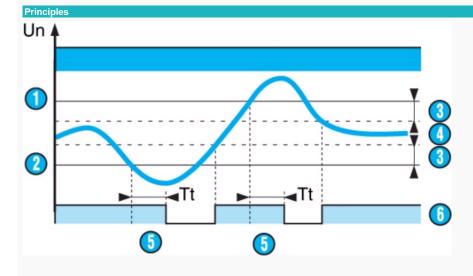
Once the voltage rises above the threshold value plus the hysteresis, the relay closes instantaneously.

N°	Legend
•	Threshold
0	Hysteresis
0	



If "with memory" mode has been selected, the relay opens and stays in this position when threshold crossing is detected. The power supply must be disconnected to reset the product.

N°	Legend
1	Threshold
(2)	Hysteresis
(3)	Overvoltage function relay
	Undervoltage function relay
6	Controlled signal
()	Delay on threshold crossing (Tt)



MUSF relays operate in window mode : they check that the controlled voltage stays between a minimum and maximum threshold.

The under and overvoltage threshold values are set by two graduated potentiometers by reading the Un scale to be monitored directly.

The hysteresis is fixed, value : 3 % of the preset thresholds.

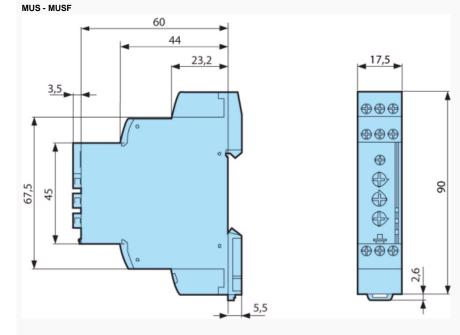
If the controlled voltage exceeds the preset upper threshold, or falls below the preset lower threshold for longer than the time set on the front face (0.1 to 10 s), the output relay opens and LED R is extinguished. During the time delay, this LED flashes.

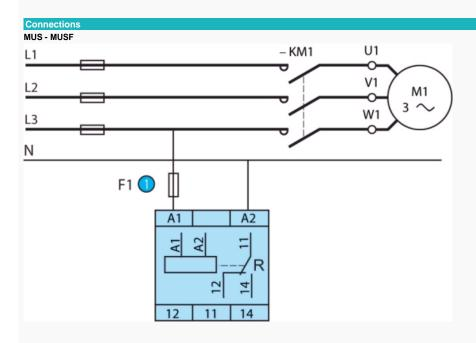
Once the voltage returns to below the upper threshold value minus the hysteresis, or above the lower threshold value plus the hysteresis, the relay closes instantaneously. When the unit is powered up with a measured fault, the relay stays open.

02/11/2015

N°	Legend
•	High threshold
0	Low threshold
•	Hysteresis
•	Controlled signal
٩	Delay on threshold crossing (Tt)
6	Relay

Dimensions (mm)





N°	Legend
1	1 A fast-blow fuse or cut-out

Connections CA 84872142



- Customisable colours and labels
 Fixed threshold in the generic measurement range
 Fixed or adjustable time delay

- Adjustable hysteresis
 Adaptations dedicated to MUS 12 DC, MUS 80 AC, MUS 260 AC :
 Possible to delete settings
- Adjustable fixed hysteresis